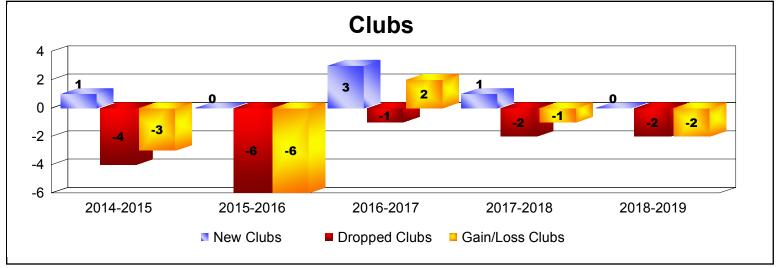
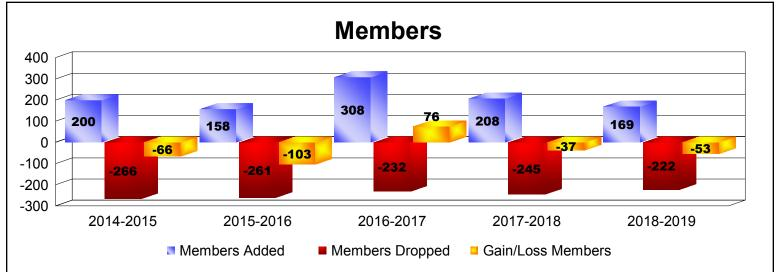
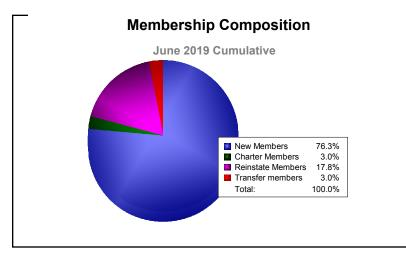
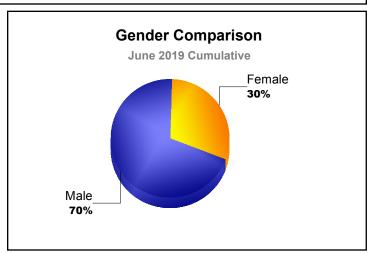
District 2 T1 As of June 2019 Cumulative

Year	New Clubs	Dropped Clubs	Gain/ Loss Clubs	New Members	Charter Members	Reinstate Members	Transfer Members	Total Member Added	Total Members Dropped	Gain/ Loss Members
2014-2015	1	-4	-3	158	23	10	9	200	-266	-66
2015-2016	0	-6	-6	127	27	2	2	158	-261	-103
2016-2017	3	-1	2	186	82	37	3	308	-232	76
2017-2018	1	-2	-1	175	21	5	7	208	-245	-37
2018-2019	0	-2	-2	129	5	30	5	169	-222	-53
Average	1	-3	-2	155	32	17	5	209	-245	-37









MBR0065 Page 1 of 1 10/3/2019 3:06:34PM